#### Check for updates

#### **OPEN ACCESS**

EDITED BY Roberto Burro, University of Verona, Italy

REVIEWED BY Mohammad Ali Zakeri, Rafsanjan University of Medical Sciences, Iran Mingli Liu, Hunan University of Science and Technology, China

\*CORRESPONDENCE Micah A. Skeens Micah.Skeens@nationwidechildrens.org

#### SPECIALTY SECTION This article was submitted to Pediatric Psychology, a section of the journal Frontiers in Psychology

RECEIVED 25 October 2022 ACCEPTED 28 December 2022 PUBLISHED 13 January 2023

#### CITATION

Skeens MA, Hill K, Olsavsky A, Ralph JE, Udaipuria S, Akard TF and Gerhardt CA (2023) Family functioning buffers the consequences of the COVID-19 pandemic for children's quality of life and loneliness. *Front. Psychol.* 13:1079848. doi: 10.3389/fpsyg.2022.1079848

#### COPYRIGHT

© 2023 Skeens, Hill, Olsavsky, Ralph, Udaipuria, Akard and Gerhardt. This is an open-access article distributed under the terms of the Creative Commons Attribution License (CC BY). The use, distribution or reproduction in other forums is permitted, provided the original author(s) and the copyright owner(s) are credited and that the original publication in this journal is cited, in accordance with accepted academic practice. No use, distribution or reproduction is permitted which does not comply with these terms.

# Family functioning buffers the consequences of the COVID-19 pandemic for children's quality of life and loneliness

Micah A. Skeens<sup>1,2</sup>\*, Kylie Hill<sup>1</sup>, Anna Olsavsky<sup>1</sup>, Jessica E. Ralph<sup>1</sup>, Shivika Udaipuria<sup>1</sup>, Terrah Foster Akard<sup>3</sup> and Cynthia A. Gerhardt<sup>1,2</sup>

<sup>1</sup>Center for Biobehavioral Health, Nationwide Childrens Hospital, Columbus, OH, United States, <sup>2</sup>Department of Pediatrics, The Ohio State University School of Medicine, Columbus, OH, United States, <sup>3</sup>Vanderbilt School of Nursing, Vanderbilt University, Nashville, TN, United States

COVID-19 resulted in mass quarantine measures early in the pandemic. This disruption of daily life widened inequities and made children one of the most vulnerable populations during the crisis. This national, cross-sectional "COVID-Kids" study collected data from almost 500 parent-child dyads using standardized measures to better understand the effects of COVID exposure and impact on children's quality of life and loneliness. Data were collected via social media from May to July 2020. According to parent proxy and child self-report, United States children experienced worse quality of life (p<0.0001; d=0.45 and 0.53) and greater child-reported loneliness (p<0.0001)when compared to normative, healthy samples (i.e., children who do not have a chronic medical condition). Older children (r=0.16, p=0.001) and female children (r=0.11, p=0.02) reported greater loneliness. Higher childreported family functioning scores were associated with better quality of life (r=0.36, p<0.0001) and less loneliness (r=-0.49, p<0.0001). Moderated mediation analyses indicated the indirect effect of parent COVID impact on the association between COVID exposure and child guality of life was weaker in the context of better family functioning. Results of this study raise concern for the short-and long-term sequelae of the pandemic on the physical and mental health of children. Healthcare providers and researchers must find new and innovative ways to protect the well-being of children. Strengthening family functioning may buffer the effects of the pandemic and improve overall quality of life in our "COVID Kids."

#### KEYWORDS

COVID-19, pandemic, quality of life, loneliness, family functioning, children

# Introduction

In 2020, the novel coronavirus (COVID-19) rapidly spread around the world and was declared a pandemic by the World Health Organization (WHO; Imran et al., 2020). The United States has been one of the most affected countries, with over 96 million infections and almost 1 million deaths as of September 2022 (Team, 2021; Centers for Disease Control and

Prevention, 2022). To mitigate the public health crisis, mass quarantine measures ("lockdown") have included stay-at-home orders, mandated masking, curfews, work from home, and cessation of many in-person activities, including school attendance for children. This disruption of daily life and routines widened inequities and made children and adolescents one of the most vulnerable populations during the crisis (Quinn et al., 2016; Golberstein et al., 2020; Wang et al., 2020).

While much is known about children's reactions to natural disasters (Pina et al., 2008; Schoenbaum et al., 2009; McDermott and Cobham, 2012), less is known about their response to pandemics. Exposure to natural disasters can result in symptoms of posttraumatic stress, depression, anxiety, and behavioral problems in children (Pina et al., 2008; Schoenbaum et al., 2009). Among the few studies that have examined past pandemics' impact on children's mental health (i.e., equine influenza, H1N1, and Ebola), negative psychological outcomes such as stress, helplessness, and risky behavioral problems have been reported (Meherali et al., 2021). Although the direct physical sequelae of the COVID-19 virus may be less severe in children, the pandemic has resulted in significant indirect effects on children's physical, social, and mental health (Ghosh et al., 2020; Golberstein et al., 2020; Wang et al., 2020; Zar et al., 2020; Nobari et al., 2021; Samji et al., 2021; Elharake et al., 2022). In one of the earliest surveys of over 2,000 youth with mental health needs in the United Kingdom, over 80% reported the pandemic resulted in worse mental health, 87% reported greater social isolation, and 31% had reduced access to mental healthcare (YoungMinds, 2020). Among 115 adolescent girls in the Netherlands, one in four reported depressive symptoms above the clinical cut-off during the first COVID-19 lockdown, and had an increased risk of depressive symptoms when they reported poor family functioning (Vacaru et al., 2022). In another study, children in both Canada and China had drastically reduced rates of physical activity and increased sedentary behavior during the pandemic (Moore et al., 2020; Xiang et al., 2020). Chinese children had increased distraction, irritability, and fear in the early months of quarantine (Jiao et al., 2020).

In the United States, similar effects of the COVID-19 pandemic on children's quality of life and psychosocial functioning have been reported. Longitudinal studies of youth well-being during the pandemic found that children and adolescents reported higher levels of internalizing and externalizing problems when they experienced more pandemic-related stressors (Rosen et al., 2021; Weissman et al., 2021). Children in the United States are also engaging in less physical activity and greater amounts of screen time, despite findings that suggest better health behaviors are associated with improved mental health outcomes (Tandon et al., 2021). Stress and anxiety in parents, as well as exposure to increased information regarding the pandemic, may cause uncertainty, fear, and other psychological and social consequences for children (Fiorillo and Gorwood, 2020). A study of a community-based sample of mothers and children found that pandemic-related stressors led to an increase in maternal mental health symptoms, which then predicted greater psychopathology symptoms among adolescents (Lengua et al., 2022). Moreover, COVID-19-related threat information from parents and the community contributed to greater fear in children, particularly for younger children (Uy et al., 2022). While parent distress has been shown to contribute to child stress and post-traumatic stress disorder during disaster (Kelley et al., 2010), family, social, and school connectedness may be protective for high risk youth (Foster et al., 2017) and improve long-term adult health (Steiner et al., 2019). A greater understanding of the role of connectedness, particularly its potential to buffer the effects of the pandemic, is needed.

The current pandemic provides a real-world opportunity for investigation of the effects of severe stress on social and emotional well-being in children while experiencing disruption of daily routines and social isolation. A better understanding of this experience provides an opportunity for healthcare providers, educators, and caregivers to identify high risk youth and engage in a rapid response or prevent future sequelae. Thus, our objective was to examine quality of life and loneliness among United States children in the early months of the COVID-19 pandemic and to explore demographic and family factors related to child wellbeing. Specifically, we examined the mediating role of COVID-19 impact and the moderating roles of family functioning and communication with friends on associations between COVID-19 exposure and child quality of life and loneliness. We hypothesized that greater reported COVID-19 impact on parents or children would directly and significantly affect the quality of life of children.

# Materials and methods

#### Participants

This paper presents a cross-sectional analysis of quality of life and loneliness among United States children early in the COVID-19 pandemic. Eligible parents were older than 18 years of age and had a child enrolled in public school prior to the COVID-19 pandemic. Youth were: (a) 8–17 years of age, (b) English speaking, (c) typically enrolled in school outside of the home, and (d) living with a participating caregiver. Children with developmental delays and children who were home schooled prior to the COVID-19 pandemic were excluded.

#### **Ethical considerations**

Institutional review board (IRB) approval was obtained (STUDY00001019). The institutional IRB determined informed written consent would not be required, as participants were providing implied consent by clicking on the Facebook Ad and completing all questions. The Facebook Ad led all participants to a study summary description. Participants were instructed by

Abbreviations: CEFIS, COVID-19 Exposure and Family Impact Scale; PedsQL, Pediatric Quality of Life Inventory.

proceeding to complete the study questions, they were providing consent to participate. No protected health information was collected, the study was anonymous, and participants could stop participation at any time. No questions were required to be answered to proceed to other questions.

## Data collection

Data on the effects of COVID-19 on school-aged children were collected from parent–child dyads through a pay per click ad campaign on Facebook. Consent and assent were implied *via* participants' voluntary completion of the anonymous survey, which they could exit out of at any time. Parents completed a survey about the effects of the COVID-19 pandemic on schoolaged children. After parents completed their portions, the survey was then directed to the oldest child who was willing to complete child measures. Data collection ended after an 8-week period.

#### Internet based recruitment

To adapt to the challenges of conducting clinical research during the pandemic and quickly obtain a reasonable sample size, families were recruited remotely using an 8-week pay per click Facebook Ad campaign from May 2020 until July 2020. Because Facebook users must be at least 13 years of age, the ad invited parents to participate in a survey about the effects of the COVID-19 pandemic on school-aged children with a chance to win a \$100 Amazon gift card. After clicking on the Facebook link, a summary describing the purpose, benefits, risks, time commitment, and rights as a research volunteer was provided to all parents, this included an invitation to their child to participate.

#### Measures

#### Demographic characteristics

Data were collected from the parent about themselves and partner (if applicable), including number of children, sex, race, ethnicity, marital status, geographic location, income, employment status, occupation, and COVID-19 exposure. Parents were also asked about the participating child's age, grade, sex, race, ethnicity, receipt of home instruction, method of home instruction, social contact with friends, and method of communication with friends.

#### COVID-19 exposure and family impact scale

This measure was created using a rapid iterative process by members of the Center for Pediatric Traumatic Stress (Kazak et al., 2021). It captures exposure to potentially traumatic aspects of COVID-19 and assesses the impact of the pandemic on the family. Part 1 consists of 28 yes/no responses measuring exposure to COVID-19 and associated disruptions, generating a total exposure score. Sample items include having a stay-at-home order, school closure, or a family member continue to work outside the home. Internal consistency for COVID-19 exposure in our sample was  $\alpha$ =0.63. Part 2 is comprised of 12 items measuring the impact of the COVID-19 pandemic. Ten items are rated on a five-point scale (i.e., impact on parenting, independence, how family members get along), and two items assess distress on a 10-point scale. Higher summary scores indicate greater exposure to COVID-19 stress and more negative impact/distress. Internal consistency for COVID-19 impact in our sample was  $\alpha = 0.83$ . Because a child version of the CEFIS was unavailable, we adapted seven questions from the adult version to measure impact. Internal consistency for child-reported COVID-19 impact in our sample was  $\alpha = 0.75$ .

# Pediatric Quality of Life Inventory $^{\mbox{\tiny TM}}$ 4.0 generic core scales

Children completed this 23-item measure, which includes four scales: Physical Functioning, Emotional Functioning, Social Functioning, and School Functioning (Varni et al., 2003). Items are rated from 0 to 4 and reverse scored. A total score is calculated ranging from 0 to 100, with higher scores indicating better quality of life. Reliability and validity have been documented, and data allow for comparisons to means from healthy populations (i.e., children ages 2–16 who do not have a chronic medical condition; Varni et al., 2003; Huang et al., 2013). Additionally, internal consistency for COVID-19 exposure in our sample was  $\alpha$ =0.91. Children are considered to have compromised quality of life if scores fall more than one standard deviation below the population mean of 82.87 for total functioning.

#### NIH toolbox and PROMIS measures

Children completed the NIH Toolbox Loneliness (seven items) and PROMIS<sup>®</sup> short form Family Relationship (four items) measures. Items are rated using a 5-point scale, with higher scores indicative of higher levels of the construct, which can be positive (family functioning) or negative (loneliness). Both measures generate T-scores (M=50; SD=10) normed to the general population. The NIH Toolbox and PROMIS<sup>®</sup> are well-validated and reliable measures of self-reported health outcomes (Bevans et al., 2010). Internal consistency for loneliness in our sample was  $\alpha$ =0.92 and for family functioning was  $\alpha$ =0.87.

#### Statistical analysis

Data were analyzed using SPSS software, version 26. Descriptive statistics were calculated for demographic characteristics and primary variables of interest. Parent and child reported PedsQL scores were compared to the mean PedsQL score for the healthy population (Varni et al., 2003) using *t*-tests ( $\alpha$ =0.05; two-way). Child reported loneliness was analyzed similarly. To identify potential covariates prior to running multivariate models, Pearson correlations ( $\alpha$ =0.05; two-way) were conducted between primary dependent variables (i.e., quality of life, loneliness) and demographic factors, as well as COVID exposure, COVID impact, family functioning, and communication with friends.

The PROCESS macro for SPSS (Hayes, 2017) was used to conduct moderated mediation analysis using ordinary least squares regression in four separate models. Child age, sex, ethnicity and prior family income was controlled for in each model where COVID-19 exposure was the primary independent variable, COVID-19 impact was the mediator, and either the PEDSQL or loneliness was the outcome; then communication with friends or family functioning were tested as potential moderators of the association between COVID impact and quality of life or loneliness. Indirect effects were assessed using 95% bias-corrected confidence intervals based on 10,000 bootstrap samples; the effect was considered significant when confidence intervals did not contain zero. Thereafter, conditional indirect effects of exposure on outcome was examined through the mediator, followed by second stage moderation. A simple mediation analysis was conducted when the moderator was non-significant.

# Results

#### Sample characteristics

A total of 461 parent/child dyads (Figure 1 consort diagram) completed self-report measures. Tables 1, 2 provide demographic descriptions of parent and child participants. Child participants were equally distributed by sex (49% female, n=223), with a mean age of 11.8 years old (range 8–17, SD=2.72). Most parent participants were mothers (95% female, n=435), White (91%, n=418), and non-Hispanic (93%, n=423). While 26% (n=118) of parents were unemployed, almost half reported an annual income prior to COVID-19 greater than \$100,000. Most families were from the Midwest; however, all 50 U.S. states were represented.

# COVID exposure and impact

#### Parent report

The mean COVID-19 exposure score was 8.08 (SD=2.59) on a scale of 25. The largest proportion of COVID-19 exposure

reflected indirect events, such as closure of schools and daycares (99.8%, n = 460), stay at home orders (96.5%, n = 445), disruption in education (94.4%, n = 435), missing important events (85.9%, n = 396), and inability to visit/care for family members (78.7%, n = 362). Only 12.2% (n = 56) of participants had direct exposure due to a family members' diagnosis of COVID-19, and COVID-related deaths affected only 1.1% (n = 5) of the sample.

The average COVID impact score was 35.03 (SD = 6.91) on a scale of 0 to 50. Parents reported a mean distress score of 6.20 (SD = 2.11) for themselves and 5.97 (SD = 2.26) for children. Children's self-reported distress score was 5.04 (SD = 2.49), which was significantly lower than parent report of child distress

TABLE 1 Child dyad demographic characteristics (N=461).

	Mean (SD)* or <i>n</i> (%)				
Child age in years (SD)	11.85 (2.72)				
Gender					
Male	236 (51.4%)				
Female	223 (48.6%)				
Race					
American Indian/Native American	4 (0.9%)				
Asian	19 (4.1%)				
Black or African American	25 (5.4%)				
Native Hawaiian/Pacific Islander	3 (0.7%)				
White	416 (90.2%)				
Other (fill-in text response)	16 (3.5%)				
Ethnicity					
Hispanic or Latino	43 (9.4%)				
Non-Hispanic	415 (90.6%)				

\*SD, standard deviation.

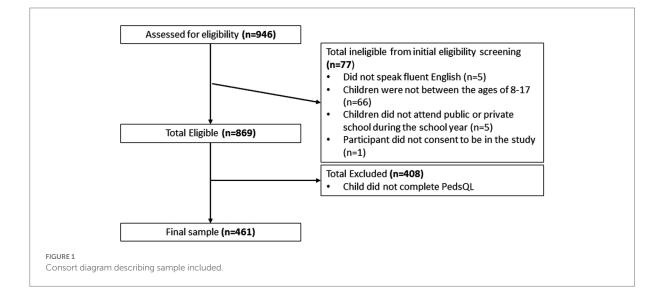


TABLE 2 Parent dyad demographic characteristics (N=461).

	Mean (SD)* or <i>n</i> (%)				
Gender					
Male	23 (5.0%)				
Female	435 (95.0%)				
Race					
American Indian/Native American	4 (0.9%)				
Asian	14 (3.0%)				
Black or African American	14 (3.0%)				
Native Hawaiian/Pacific Islander	3 (0.7%)				
White	418 (90.7%)				
Other (fill-in text response)	16 (3.5%)				
Ethnicity					
Hispanic or Latino	33 (7.2%)				
Non-Hispanic	423 (92.8%)				
Income					
Under \$25,000	31 (6.8%)				
\$25,001-\$50,000	57 (12.6%)				
\$25,001-\$75,000	54 (11.9%)				
\$75,001-\$100,000	86 (18.9%)				
\$100,001-\$150,000	137 (30.2%)				
More than \$150,000	85 (18.7%)				
Other	4 (0.9%)				
Average years of education (SD)	15.53 (4.57)				
Current employment status					
Working full-time (>30 h/week)	264 (57.6%)				
Working part-time (<30 h/week)	76 (16.6%)				
Unemployed	118 (25.8%)				
Current relationship status					
Single (includes separated, divorced, and widowed)	59 (12.8%)				
Married or living with Someone	400 (87.2%)				

\*SD, standard deviation.

t(457) = -9.13, p < 0.0001. However, child-reported parent distress scores were similar to parent self-report 6.15 (SD = 2.53). Overall, both parents and children reported higher distress scores for parents than children.

#### Child report

Because a child version of the CEFIS was unavailable, we adapted seven questions from the adult version to measure impact. Approximately 30% (n=135) of children reported COVID-19 improved how family members got along, while 38% (n=174) reported it made it worse. About 44% (n=172) reported a negative impact on sibling relationships. Most children reported negative effects on emotional well-being, including worry (58.5%, n=266) and mood (56.3%, n=255).

#### Quality of life and loneliness

Comparisons to normative, healthy population (i.e., healthy children) means for parent and child reported quality of life and child reported loneliness scores are displayed in Table 3. Both parent and child-reported PedsQL total scores were significantly lower (worse) than the normative mean (p<0.0001; d=0.45 and 0.53; Varni et al., 2003). Parent and child-reported domains of emotional, physical, and school functioning were also significantly below the normative mean (p<0.0001); however social functioning was not. Dyad reports of child quality of life were strongly correlated (r=0.75; p<0.0001). The mean child-reported loneliness score was 56.12 (SD=11.27), which was significantly higher (worse) than normative scores.

# Factors associated with child quality of life and loneliness

Table 4 includes correlations between demographic factors, child quality of life, and child loneliness. Older children reported greater loneliness (r=0.16, p=0.001). Females also had greater loneliness than males (r=0.11, p=0.02). Higher prior income was significantly correlated with better child-reported overall quality of life (r=0.21, p<0.0001). Higher child-reported family functioning scores were strongly associated with better quality of life (r=0.36, p<0.0001) and less loneliness (r=-0.49, p<0.0001). Child communication with friends was also significantly correlated with quality of life (r=0.19, p<0.0001) and loneliness (r=-0.13, p=0.006).

# Exploration of communication with friends and family functioning as moderators of indirect effects

We expected that the indirect effect of parent COVID-19 impact on associations between COVID-19 exposure and both child quality of life and loneliness would vary in the context of communication with friends and family functioning. Moderated mediation analyses indicated that communication with friends did not affect the strength of these associations (95% CI: -0.09 to 0.34 for quality of life and -0.24 to 0.08 for loneliness); however, the indirect effect of parent COVID impact was weaker in the context of better family functioning for quality of life (95% CI: 0.001 to 0.024), but not for loneliness (95% CI: -0.01 to 0.0009; Figures 2, 3; Simple Slopes in Figure 4). Given that our moderators did not have an effect on our moderated mediation loneliness models, a simple mediation analysis was conducted and was significant (95% CI: 0.04 to 0.31; Figure 5).

# Discussion

While the direct physical effects of COVID-19 on children appear less severe than adults (Ghosh et al., 2020; Zar et al., 2020)

	Normative sample <i>M</i> (SD)	Current sample <i>M</i> (SD)	df*	t-value	Pr>  <i>t</i>  **	(95% CI)***		
PEDSQL child report								
Total functioning	82.87 (13.16)	75.35 (15.12)	6,431	11.69	<0.0001	6.26-8.78		
Physical functioning	86.86 (13.88)	80.67 (18.47)	6,421	8.98	<0.0001	4.84-7.54		
Emotional functioning	78.21 (18.64)	63.41 (21.18)	6,420	16.26	<0.0001	13.01-16.59		
Social functioning	84.04 (17.43)	82.20 (17.77)	6,407	2.18	0.03	0.18-3.50		
School functioning	79.92 (16.93)	71.91 (18.57)	6,367	9.71	<0.0001	6.39–9.63		
PEDSQL parent report								
Total functioning	81.34 (15.92)	74.12 (16.16)	10,319	7.09	<0.0001	5.22-9.22		
Physical functioning	83.26 (19.98)	78.00 (20.15)	10,300	4.13	<0.0001	2.76-7.76		
Emotional functioning	80.28 (16.99)	59.83 (21.45)	10,294	18.74	<0.0001	18.31-22.59		
Social functioning	82.15 (20.08)	82.72 (17.49)	10,285	0.45	0.66	-3.08-1.94		
School functioning	76.91 (20.16)	73.93 (20.79)	8,715	16.09	<0.0001	18.25-23.33		
Loneliness score	50.00 (10.00)	56.12 (11.27)	460	11.66	<0.0001	5.09-7.15		

TABLE 3 Comparison of parent and child reports of child quality of life to norms.

\*df=Degrees of freedom.

\*\* $\Pr > |t| = \text{The } p$ -value of a t-test.

\*\*\*95% CI=95% Confidence Interval.

Bold values are statistically significant.

TABLE 4 Correlations between demographic characteristics and child report of quality of life and loneliness.

Variable									
1. PEDSQL total functioning									
2. Loneliness	-0.60**								
3. Family relationships	0.36**	-0.49**							
4. Communication with friends	0.19**	-0.13**	-0.01						
5. Child age	-0.07	0.16**	-0.15**	0.21**					
6. Child sex	0.03	0.11*	-0.03	0.15**	-0.01				
7. Child ethnicity	0.13**	0.03	-0.01	0.08	-0.02	-0.06			
8. Prior income	0.21**	-0.01	-0.12*	0.13**	0.03	-0.06	0.17**		
9. COVID exposure	-0.20**	0.06	-0.05	-0.09*	-0.06	0.02	-0.16**	-0.26**	
10. COVID impact	-0.30**	0.25**	-0.18**	-0.09	-0.06	-0.05	0.11*	-0.06	0.14**

\*p<0.05. \*\*p<0.01.

Bold values are statistically significant.

results from this study early in the pandemic suggest United States children experienced worse quality of life and greater loneliness when compared to normative samples. These outcomes were worse for girls and older children and raise concern for short-and potentially long-term mental health sequelae due to the pandemic. The effects of the pandemic on children were partially explained by COVID-related distress in parents. While social connection with friends did not buffer this indirect effect, better family functioning appeared to be protective. These findings are particularly relevant for healthcare providers, educators, and caregivers, who may be in a position to assist children in the midst of the pandemic.

Children in our study also experienced greater loneliness than normative samples, which has been described in adults (Van

Tilburg et al., 2020; Wickens et al., 2021), but less so in youth during the pandemic. Although an anticipated result of public health restrictions during COVID-19, loneliness is not benign. A recent systematic review found an association between loneliness and mental health problems, specifically depression and anxiety in children and adolescents (Loades et al., 2020). Notably, loneliness was also associated with mental health problems up to 9 years later (Loades et al., 2020). It is also connected with increased depression in girls and social anxiety in boys (Mak et al., 2018; Liu H. et al., 2020). This is concerning given prolonged social distancing and the length of time adolescents have been remote learning during the COVID-19 pandemic.

Drastic changes to lifestyle, school, and physical activity have psychosocial consequences for children (Wang et al., 2020). During

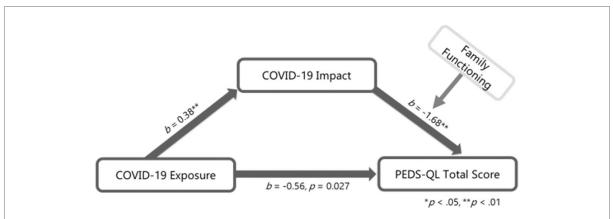
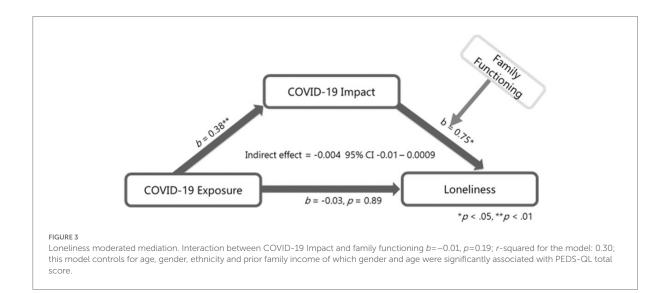


FIGURE 2

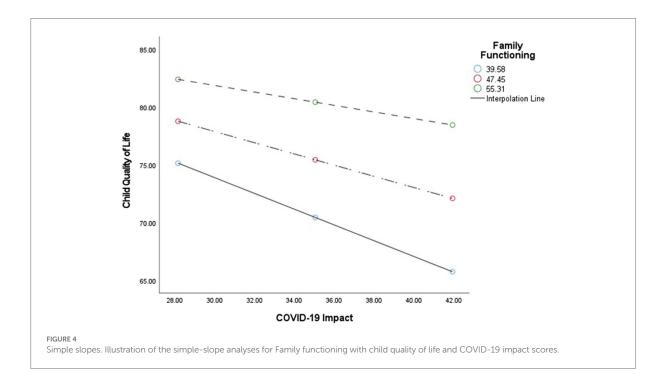
Quality of life moderated mediation. Interaction between COVID-19 Impact and family functioning b=0.03, p=0.02; r-squared for the model: 0.26; index of moderated mediation=0.01, 95% CI [0.001, 0.02]; this model controls for age, gender, ethnicity and prior family of which income and ethnicity was significantly associated with PEDS-QL total score.

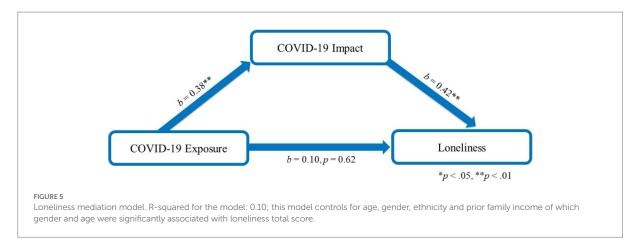


the pandemic, home confinement, social distancing from peers and extended family, fear of infection for self or family, and lack of educational resources create feelings of uncertainty and anxiety in children (Imran et al., 2020), which can lead to more serious effects on mental health. In our study, both parents and children reported lower overall quality of life for children when compared to normative samples. All domains of quality of life (total, physical, emotional, and school) except the social domain were affected. This finding is interesting given most children were not physically attending school and social distancing measures were in place to mitigate spread of the virus. This decrease in health-related quality of life has been reported among children in other countries as well (Xie et al., 2020; Ravens-Sieberer et al., 2021).

Our findings indicated worse quality of life for adolescents (i.e., 12–18) relative to children (i.e., 8–12), as well as girls relative to boys. This is similar to the Canadian study that also reported

high depression and loneliness in adolescent girls (Castellino et al., 2012) and a recent meta-analysis reporting an increased prevalence of clinically elevated anxiety in females (Racine et al., 2021). Additionally, a United Kingdom study on mental health and loneliness in adolescents during the COVID-19 pandemic reported a significant association between loneliness and being female (Cooper et al., 2021). These results are not surprising given the influence of peer contact on well-being as well as the importance of developing independence in adolescence (Fegert et al., 2020). Adolescents, specifically adolescent girls, are a population vulnerable to mental health concerns, such as depression, in the healthiest of times (Ellis et al., 2020). The COVID-19 pandemic brought about distanced or virtual peer relationships, isolation from friends, restriction in extracurricular activities, and missed major life events. These factors are likely to accentuate risks and require special attention.





Data suggest parental stress influences outcomes in children (Schor, 2003; Louie et al., 2017; Ren et al., 2020; Spinelli et al., 2020; Calvano et al., 2022). One study during the pandemic found parental presence may decrease child stress (Wang et al., 2020). Similarly in our study, when controlling for age, sex, and income, parent reported COVID-impact (distress) was a contributing factor to worse overall quality of life and loneliness reported by children. This could be expected when one considers the stress the pandemic has elicited in parents. In a study examining caregiver strain among parents (a majority of whom were mothers) over 75% of parents reported the strain of caregiving as moderate or high during the COVID-19 pandemic (Radomski et al., 2022). Parents have experienced uncertainty related to physical health and financial strain due to unemployment and decreased wages (Achdut and Refaeli, 2020; Sharma et al., 2020). Parents have been faced with additional pressures of working from home, blurring boundaries between work and family (Cusinato et al., 2020), while balancing remote learning and lack of access to childcare or extended family caregivers. In addition, studies have shown that social isolation can negatively affect adult psychological health (Liu J. J. et al., 2020), further adding to parental stress during the pandemic.

We expected that the ability to maintain social connections and family functioning would be protective for children's wellbeing. However, communication with friends, direct or virtually, did not attenuate the association between parent-reported COVID impact and quality of life or loneliness in children. Other studies have also shown worsening depression with increased virtual communication with friends, but no association with loneliness (Ellis et al., 2020). However, family functioning was protective for children, which is similar to findings suggesting less depression or depressive symptoms in adolescents that reported increased family time or experienced higher quality of family functioning (Ellis et al., 2020; Vacaru et al., 2022). Another study of 93 parentchild dyads reported that better family functioning was positively associated with higher health-related quality of life in children (Taha et al., 2022). Furthermore, developmental literature supports the protective role of positive family relationships for children exposed to adversity (Crum and Moreland, 2017; Masten, 2018). Thus, in our study, children were more effected by parental COVID-19 impact and strong family relationships were able to buffer the reported decrease in quality of life and increase in loneliness. Despite the perception adolescents prioritize friends (Laursen and Veenstra, 2021), our findings emphasize the need for strengthening family relationships during times of crisis.

To our knowledge, this is one of few studies using a large sample of parent-child dyads to examine protective factors related to quality of life and loneliness during the pandemic. However, findings should be considered in the context of several limitations. The use of social media to recruit participants is not without criticisms, as it could introduce ascertainment bias and restricted participation of anyone without social media access. We also asked for participation from the oldest willing child, further limiting generalizability. Parents were primarily White, non-Hispanic mothers. While considerable efforts were made to increase diversity, future research with under-represented populations is needed. The overall COVID exposure score in this sample was low, which may reflect the early timing of data collection. In addition, examination of effect sizes indicated some associations, although significant, were relatively weak. Identification of other robust factors associated with child wellbeing is important. Given the cross-sectional nature of this study, further investigation into the long-term effects of the COVID-19 pandemic on quality of life and emotional wellbeing is needed.

Despite limitations, this study increased our understanding of the collateral damage occurring in a large sample of United States children during the COVID-19 pandemic. While they may largely escape the direct physical consequences, most children will suffer from some decline in their quality of life and/or emotional wellbeing. These findings also reinforce the idea that the family unit and parent distress are important contributing factors to child outcomes during the pandemic. Pediatricians, teachers, and community members should assist parents in recognizing the contribution of stress on child outcomes, and strong efforts must be aimed at mitigating this stress and encouraging parental self-care. We can only hope that the resilience that often sustains children's development will allow them to recover from the repercussions of the pandemic. In the meantime, we must do everything possible to provide them opportunities for a normal childhood and improve their long-term physical and emotional well-being.

# Conclusion

Children are a vulnerable population deeply affected by the unintended consequences of the pandemic. Although the peak of the initial pandemic may have passed, a shift to mitigating the harm invoked by the pandemic on child well-being is necessary. Healthcare providers and researchers alike must find new and innovative ways to protect child mental health, strengthen family functioning, and thus improve overall long-term quality of life of our "COVID Kids."

# Data availability statement

The raw data supporting the conclusions of this article will be made available by the authors, without undue reservation.

# **Ethics statement**

The studies involving human participants were reviewed and approved by Nationwide Children's Hospital Institutional Review Board. Written informed consent from the participants' legal guardian/next of kin was not required to participate in this study in accordance with the national legislation and the institutional requirements.

# Author contributions

MS and CG developed the concept and design of the study. MS, KH, and AO were responsible for conducting the study. MS, AO, KH, JR, and SU analyzed the data and drafted this manuscript. CG, TA, and JR provided revisions. All authors contributed to the article and approved the submitted version.

# Funding

The authors declare that this study received funding from a Nationwide Children's Intramural Grant.

# Acknowledgments

We would like to thank all of the families who agreed to participate in the study and supported the study by providing their data.

# Conflict of interest

The authors declare that the research was conducted in the absence of any commercial or financial relationships that could be construed as a potential conflict of interest.

# Publisher's note

All claims expressed in this article are solely those of the authors and do not necessarily represent those of their affiliated

# References

Achdut, N., and Refaeli, T. (2020). Unemployment and psychological distress among young people during the COVID-19 pandemic: psychological resources and risk factors. *Int. J. Environ. Res. Public Health* 17. doi: 10.3390/ijerph17197163

Bevans, K. B., Riley, A. W., Moon, J., and Forrest, C. B. (2010). Conceptual and methodological advances in child-reported outcomes measurement. *Expert Rev. Pharmacoecon. Outcomes Res.* 10, 385–396. doi: 10.1586/erp.10.52

Calvano, C., Engelke, L., Di Bella, J., Kindermann, J., Renneberg, B., and Winter, S. M. (2022). Families in the COVID-19 pandemic: parental stress, parent mental health and the occurrence of adverse childhood experiences—results of a representative survey in Germany. *Eur. Child Adolesc. Psychiatry* 31, 1–13. doi: 10.1007/s00787-021-01739-0

Castellino, S. M., Tooze, J. A., Flowers, L., Hill, D. F., McMullen, K. P., Shaw, E. G., et al. (2012). Toxicity and efficacy of the acetylcholinesterase (AChe) inhibitor donepezil in childhood brain tumor survivors: a pilot study [article]. *Pediatr. Blood Cancer* 59, 540–547. doi: 10.1002/pbc.24078

Centers for Disease Control and Prevention (2022). COVID Data Tracker. U.S. Department of Health and Human Services. Available at: https://covid.cdc.gov/ covid-data-tracker/#datatracker-home (Accessed 1 August, 2022).

Cooper, K., Hards, E., Moltrecht, B., Reynolds, S., Shum, A., McElroy, E., et al. (2021). Loneliness, social relationships, and mental health in adolescents during the COVID-19 pandemic. *J. Affect. Disord.* 289, 98–104. doi: 10.1016/j.jad.2021.04.016

Crum, K. I., and Moreland, A. D. (2017). Parental stress and children's social and behavioral outcomes: the role of abuse potential over time. *J. Child Fam. Stud.* 26, 3067–3078. doi: 10.1007/s10826-017-0822-5

Cusinato, M., Iannattone, S., Spoto, A., Poli, M., Moretti, C., Gatta, M., et al. (2020). Stress, resilience, and well-being in Italian children and their parents during the COVID-19 pandemic. *Int. J. Environ. Res. Public Health* 17:8297. doi: 10.3390/ jerph17228297

Elharake, J. A., Akbar, F., Malik, A. A., Gilliam, W., and Omer, S. B. (2022). Mental health impact of COVID-19 among children and college students: a systematic review. *Child Psychiatry Hum. Dev.* 11, 1–13. doi: 10.1007/s10578-021-01297-1

Ellis, W. E., Dumas, T. M., and Forbes, L. M. (2020). Physically isolated but socially connected: psychological adjustment and stress among adolescents during the initial COVID-19 crisis. *Can. J. Behav. Sci.* 52, 177–187. doi: 10.1037/cbs0000215

Fegert, J. M., Vitiello, B., Plener, P. L., and Clemens, V. (2020). Challenges and burden of the coronavirus 2019 (COVID-19) pandemic for child and adolescent mental health: a narrative review to highlight clinical and research needs in the acute phase and the long return to normality. *Child Adolesc. Psychiatry Ment. Health* 14:20. doi: 10.1186/s13034-020-00329-3

Fiorillo, A., and Gorwood, P. (2020). The consequences of the COVID-19 pandemic on mental health and implications for clinical practice. *Eur. Psychiatry* 63:e32. doi: 10.1192/j.eurpsy.2020.35

Foster, C. E., Horwitz, A., Thomas, A., Opperman, K., Gipson, P., Burnside, A., et al. (2017). Connectedness to family, school, peers, and community in socially vulnerable adolescents. *Child Youth Serv. Rev.* 81, 321–331. doi: 10.1016/j. childyouth.2017.08.011

Ghosh, R., Dubey, M., Chatterjee, S., and Dubey, S. (2020). Impact of COVID-19 on children: special focus on psychosocial aspect. *Minerva Pediatr.* 72, 226–235. doi: 10.23736/S0026-4946.20.05887-9

Golberstein, E., Wen, H., and Miller, B. F. (2020). Coronavirus disease 2019 (COVID-19) and mental health for children and adolescents. *JAMA Pediatr.* 174, 819–820. doi: 10.1001/jamapediatrics.2020.1456

Hayes, A. F. (2017). Introduction to Mediation, Moderation, and Conditional Process Analysis: A Regression-Based Approach. New York, London: Guilford Publications.

Huang, I. C., Brinkman, T. M., Kenzik, K., Gurney, J. G., Ness, K. K., Lanctot, J., et al. (2013). Association between the prevalence of symptoms and health-related quality of life in adult survivors of childhood cancer: a report from the St. Jude lifetime cohort study. J. Clin. Oncol. 31, 4242–4251. doi: 10.1200/ICO.2012.47.8867

Imran, N., Zeshan, M., and Pervaiz, Z. (2020). Mental health considerations for children & adolescents in COVID-19 pandemic. *Pak. J. Med. Sci.* 36, S67–S72. doi: 10.12669/pjms.36.COVID19-S4.2759

organizations, or those of the publisher, the editors and the reviewers. Any product that may be evaluated in this article, or claim that may be made by its manufacturer, is not guaranteed or endorsed by the publisher.

Jiao, W. Y., Wang, L. N., Liu, J., Fang, S. F., Jiao, F. Y., Pettoello-Mantovani, M., et al. (2020). Behavioral and emotional disorders in children during the COVID-19 epidemic. J. Pediatr. 221, 264.e1–266.e1. doi: 10.1016/j.jpeds.2020.03.013

Kazak, A. E., Alderfer, M., Enlow, P. T., Lewis, A. M., Vega, G., Barakat, L., et al. (2021). COVID-19 exposure and family impact scales: factor structure and initial psychometrics. J. Pediatr. Psychol. 46, 504–513. doi: 10.1093/jpepsyl/sab026

Kelley, M. L., Self-Brown, S., Le, B., Bosson, J. V., Hernandez, B. C., and Gordon, A. T. (2010). Predicting postraumatic stress symptoms in children following hurricane Katrina: a prospective analysis of the effect of parental distress and parenting practices. J. Trauma. Stress. 23, 582–590. doi: 10.1002/its.20573

Laursen, B., and Veenstra, R. (2021). Toward understanding the functions of peer influence: a summary and synthesis of recent empirical research. *J. Res. Adolesc.* 31, 889–907. doi: 10.1111/jora.12606

Lengua, L. J., Thompson, S. F., Kim, S. G., Rosen, M. L., Rodman, A., Kasparek, S., et al. (2022). Maternal mental health mediates the effects of pandemic-related stressors on adolescent psychopathology during COVID-19. *J. Child Psychol. Psychiatry* 63, 1544–1552. doi: 10.1111/jcpp.13610

Liu, J. J., Bao, Y., Huang, X., Shi, J., and Lu, L. (2020). Mental health considerations for children quarantined because of COVID-19. *Lancet Child. Adolesc. Health* 4, 347–349. doi: 10.1016/s2352-4642(20)30096-1

Liu, H., Zhang, M., Yang, Q., and Yu, B. (2020). Gender differences in the influence of social isolation and loneliness on depressive symptoms in college students: a longitudinal study. *Soc. Psychiatry Psychiatr. Epidemiol.* 55, 251–257. doi: 10.1007/s00127-019-01726-6

Loades, M. E., Chatburn, E., Higson-Sweeney, N., Reynolds, S., Shafran, R., Brigden, A., et al. (2020). Rapid systematic review: the impact of social isolation and loneliness on the mental health of children and adolescents in the context of COVID-19. J. Am. Acad. Child Adolesc. Psychiatry 59, 1218–1239.e3. doi: 10.1016/j. jaac.2020.05.009

Louie, A. D., Cromer, L. D., and Berry, J. O. (2017). Assessing parenting stress: review of the use and interpretation of the parental stress scale. *Fam. J.* 25, 359–367. doi: 10.1177/1066480717731347

Mak, H. W., Fosco, G. M., and Feinberg, M. E. (2018). The role of family for youth friendships: examining a social anxiety mechanism. *J. Youth Adolesc.* 47, 306–320. doi: 10.1007/s10964-017-0738-9

Masten, A. S. (2018). Resilience theory and research on children and families: past, present, and promise. J. Fam. Theory Rev. 10, 12-31. doi: 10.1111/jftr.12255

McDermott, B. M., and Cobham, V. E. (2012). Family functioning in the aftermath of a natural disaster. *BMC Psychiatry* 12:55. doi: 10.1186/1471-244x-12-55

Meherali, S., Punjani, N., Louie-Poon, S., Abdul Rahim, K., Das, J. K., Salam, R. A., et al. (2021). Mental health of children and adolescents amidst COVID-19 and past pandemics: a rapid systematic review. *Int. J. Environ. Res. Public Health* 18:3432. doi: 10.3390/ijerph18073432

Moore, S. A., Faulkner, G., Rhodes, R. E., Brussoni, M., Chulak-Bozzer, T., Ferguson, L. J., et al. (2020). Impact of the COVID-19 virus outbreak on movement and play behaviours of Canadian children and youth: a national survey. *Int. J. Behav. Nutr. Phys. Act.* 17:85. doi: 10.1186/s12966-020-00987-8

Nobari, H., Fashi, M., Eskandari, A., Villafaina, S., Murillo-Garcia, Á., and Pérez-Gómez, J. (2021). Effect of COVID-19 on health-related quality of life in adolescents and children: a systematic review. *Int. J. Environ. Res. Public Health* 18. doi: 10.3390/ijerph18094563

Pina, A. A., Villalta, I. K., Ortiz, C. D., Gottschall, A. C., Costa, N. M., and Weems, C. F. (2008). Social support, discrimination, and coping as predictors of posttraumatic stress reactions in youth survivors of hurricane Katrina. J. Clin. Child Adolesc. Psychol. 37, 564–574. doi: 10.1080/15374410802148228

Quinn, M., Gillooly, D., Kelly, S., Kolassa, J., Davis, E., and Jankowski, S. (2016). Evaluation of identified stressors in children and adolescents after super storm Sandy. *Pediatr. Nurs.* 42, 235–241. PMID: 29406642

Racine, N., McArthur, B. A., Cooke, J. E., Eirich, R., Zhu, J., and Madigan, S. (2021). Global prevalence of depressive and anxiety symptoms in children and adolescents during COVID-19: a meta-analysis. *JAMA Pediatr.* 175, 1142–1150. doi: 10.1001/jamapediatrics.2021.2482 Radomski, A., Cloutier, P., Polihronis, C., Gardner, W., Pajer, K., Sheridan, N., et al. (2022). Parenting during the COVID-19 pandemic: the sociodemographic and mental health factors associated with maternal caregiver strain. *Fam. Syst. Health* 40, 79–86. doi: 10.1037/fsh0000638

Ravens-Sieberer, U., Kaman, A., Erhart, M., Devine, J., Schlack, R., and Otto, C. (2021). Impact of the COVID-19 pandemic on quality of life and mental health in children and adolescents in Germany. *Eur. Child Adolesc. Psychiatry* 31, 879–889. doi: 10.1007/s00787-021-01726-5

Ren, J., Li, X., Chen, S., Chen, S., and Nie, Y. (2020). The influence of factors such as parenting stress and social support on the state anxiety in parents of special needs children during the COVID-19 epidemic. *Front. Psychol.* 11:565393. doi: 10.3389/ fpsyg.2020.565393

Rosen, M. L., Rodman, A. M., Kasparek, S. W., Mayes, M., Freeman, M. M., Lengua, L. J., et al. (2021). Promoting youth mental health during the COVID-19 pandemic: a longitudinal study. *PLoS One* 16:e0255294. doi: 10.1371/journal. pone.0255294

Samji, H., Wu, J., Ladak, A., Vossen, C., Stewart, E., Dove, N., et al. (2021). Review: mental health impacts of the COVID-19 pandemic on children and youth – a systematic review. *Child Adolesc. Mental Health* 27, 173–189. doi: 10.1111/ camh.12501

Schoenbaum, M., Butler, B., Kataoka, S., Norquist, G., Springgate, B., Sullivan, G., et al. (2009). Promoting mental health recovery after hurricanes Katrina and Rita: what can be done at what cost. Arch. Gen. Psychiatry 66, 906–914. doi: 10.1001/ archgenpsychiatry.2009.77

Schor, E. L. (2003). Family pediatrics: report of the task force on the family. *Pediatrics* 111, 1541–1571.

Sharma, S. V., Chuang, R. J., Rushing, M., Naylor, B., Ranjit, N., Pomeroy, M., et al. (2020). Social determinants of health-related needs during COVID-19 among lowincome households with children. *Prev. Chronic Dis.* 17:E119. doi: 10.5888/ pcd17.200322

Spinelli, M., Lionetti, F., Pastore, M., and Fasolo, M. (2020). Parents' stress and children's psychological problems in families facing the COVID-19 outbreak in Italy. *Front. Psychol.* 11:1713. doi: 10.3389/fpsyg.2020.01713

Steiner, R. J., Sheremenko, G., Lesesne, C., Dittus, P. J., Sieving, R. E., and Ethier, K. A. (2019). Adolescent connectedness and adult health outcomes. *Pediatrics* 144. doi: 10.1542/peds.2018-3766

Tandon, P. S., Zhou, C., Johnson, A. M., Gonzalez, E. S., and Kroshus, E. (2021). Association of children's physical activity and screen time with mental health during the COVID-19 pandemic. *JAMA Netw. Open* 4:e2127892. doi: 10.1001/jamanetworkopen.2021.27892

Team, I. C.-F. (2021). Modeling COVID-19 scenarios for the United States. *Nat. Med.* 27, 94–105. doi: 10.1038/s41591-020-1132-9

Uy, J. P., Schwartz, C., Chu, K. A., Towner, E., Lemus, A., Brito, N. H., et al. (2022). Parenting under pressure: parental transmission and buffering of child fear during the COVID-19 pandemic. *Dev. Psychobiol.* 64:e22253. doi: 10.1002/ dev.22253

Vacaru, S. V., Beijers, R., and de Weerth, C. (2022). Internalizing symptoms and family functioning predict adolescent depressive symptoms during COVID-19: a longitudinal study in a community sample. *PLoS One* 17:e0264962. doi: 10.1371/journal.pone.0264962

Van Tilburg, T. G., Steinmetz, S., Stolte, E., van der Roest, H., and de Vries, D. H. (2020). Loneliness and mental health during the COVID-19 pandemic: a study among Dutch older adults. *J. Gerontol. Ser. B.* doi: 10.1093/geronb/gbaa111

Varni, J. W., Burwinkle, T. M., Seid, M., and Skarr, D. (2003). The PedsQL 4.0 as a pediatric population health measure: feasibility, reliability, and validity. *Ambul. Pediatr.* 3, 329–341. doi: 10.1367/1539-4409(2003)003<0329: TPAAPP>2.0.CO;2

Wang, G., Zhang, Y., Zhao, J., Zhang, J., and Jiang, F. (2020). Mitigate the effects of home confinement on children during the COVID-19 outbreak. *Lancet* 395, 945–947. doi: 10.1016/s0140-6736(20)30547-x

Weissman, D. G., Rodman, A. M., Rosen, M. L., Kasparek, S., Mayes, M., Sheridan, M. A., et al. (2021). Contributions of emotion regulation and brain structure and function to adolescent internalizing problems and stress vulnerability during the COVID-19 pandemic: a longitudinal study. *Biol. Psychiatry Glob. Open Sci.* 1, 272–282. doi: 10.1016/j.bpsgos.2021.06.001

Wickens, C. M., McDonald, A. J., Elton-Marshall, T., Wells, S., Nigatu, Y. T., Jankowicz, D., et al. (2021). Loneliness in the COVID-19 pandemic: associations with age, gender and their interaction. J. Psychiatr. Res. 136, 103–108. doi: 10.1016/j. jpsychires.2021.01.047

Xiang, M., Zhang, Z., and Kuwahara, K. (2020). Impact of COVID-19 pandemic on children and adolescents' lifestyle behavior larger than expected. *Prog. Cardiovasc. Dis.* 63, 531–532. doi: 10.1016/j.pcad.2020.04.013

Xie, X., Xue, Q., Zhou, Y., Zhu, K., Liu, Q., Zhang, J., et al. (2020). Mental health status among children in home confinement during the coronavirus disease 2019 outbreak in Hubei Province, China. *JAMA Pediatr.* 174, 898–900. doi: 10.1001/jamapediatrics.2020.1619

YoungMinds (2020). Coronavirus report March 2020. Available at: https:// youngminds.org.uk/media/3708/coronavirus-report\_march2020.pdf (Accessed August 30, 2020).

Zar, H. J., Dawa, J., Fischer, G. B., and Castro-Rodriguez, J. A. (2020). Challenges of COVID-19 in children in low-and middle-income countries. *Paediatr. Respir. Rev.* 35, 70–74. doi: 10.1016/j.prrv.2020.06.016